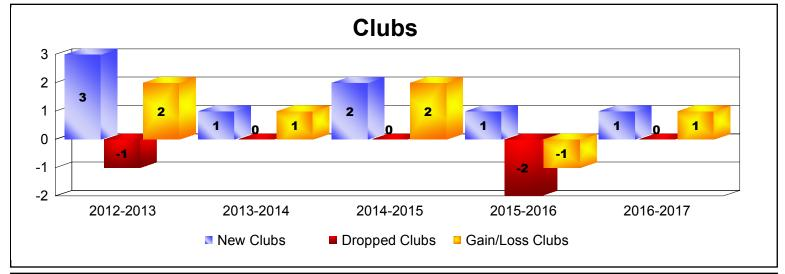
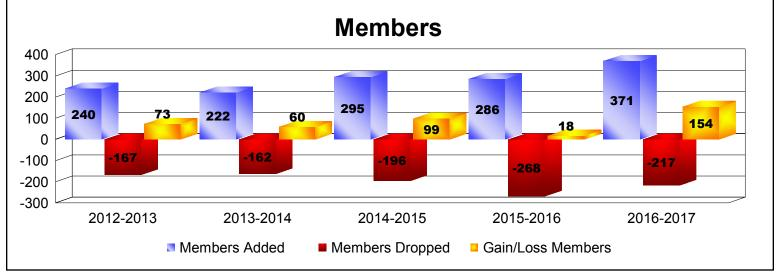
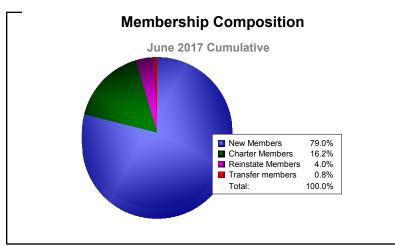
District LD 7

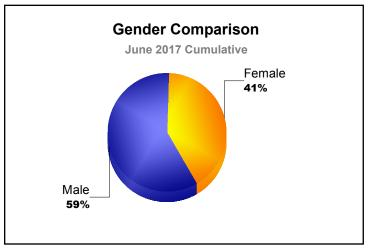
As of June 2017 Cumulative

Year	New Clubs	Dropped Clubs	Gain/ Loss Clubs	New Members	Charter Members	Reinstate Members	Transfer Members	Total Member Added	Total Members Dropped	Gain/ Loss Members
2012-2013	3	-1	2	165	70	3	2	240	-167	73
2013-2014	1	0	1	194	27	0	1	222	-162	60
2014-2015	2	0	2	229	49	17	0	295	-196	99
2015-2016	1	-2	-1	235	21	25	5	286	-268	18
2016-2017	1	0	1	293	60	15	3	371	-217	154
Average	2	-1	1	223	45	12	2	283	-202	81









MBR0065 Page 1 of 1 7/21/2017 12:49:12PM